AP Racing

Coventry CV3 4LB

Wheler Road

Tel: +44 024 7663 9595 Fax: +44 024 7663 9559

**Particulars** 

e-mail: sales@apracing.co.uk Web site: HTTP://www.apracing.com

SHEET 1 OF 3

DRG NO. | CP9230-1cd

THIS DRAWING IS CONFIDENTIAL AND IS SUPPLIED ON THE EXPRESS CONDITION THAT IT SHALL NOT BE LOANED OR COPIED OR DISCLOSED TO ANY OTHER PERSON OR USED FOR ANY OTHER PURPOSE WITHOUT THE WRITTEN CONSENT OF AP RACING LTD.

# CP9230-2 / 3 / 4 / 5S4L SPECIFICATION

### GENERAL DESCRIPTION

4 PISTON DIFFERENTIAL BORE CALIPER TO SUIT UP TO Ø355x32mm IRON DISC.

### **TYPICAL APPLICATION - GENERAL USE CALIPER**

CALIPER SPECIFICATION				
BORE SIZE	JK (38.1 x 41.3) (1.5" x 1.63")			
PISTON AREA (TOTAL)	24.68cm2			
DISC DIAMETER MAX	355			
DISC THICKNESS MAX	32			
DISC THICKNESS MIN (WORN CONDITION)	26 (DIFFERENTIAL WEAR NOT TO EXCEED 0.5mm SIDE TO SIDE)			
PAD FAMILY	CP3215 D50			
PAD THICKNESS MAX	16.75			
PAD THICKNESS MIN	6.5			
MIN STACK	39.7			
HYDRAULIC FEED	M10 x 1 (12 THREAD DEPTH)			
DRY WEIGHT (WITHOUT PADS)	2.54kg			
EFFECTIVE RADIUS (ON Ø355 DISC)	152.5			
'PL' DIMENSION (TOP OF PAD FRICTION MATERIAL TO CALIPER MOUNTING FACE)	59			
'C' DIMENSION (CALIPER OFFSET)	48.79			
'U' DIMENSION (UPRIGHT MOUNTING)	118.5 U = (DISC Ø/2) - PL			
TIGHTENING TORQUES	SEE SHEET 2 FOR CALIPER FASTENER TIGHTENING TORQUES. TYPICAL M10 MOUNTING BOLT: 54Nm (GUIDANCE ONLY)			
CALIPER POSITIONING				
RHT	RIGHT HAND TRAILING (BEHIND AXLE)			
LHT	LEFT HAND TRAILING (BEHIND AXLE)			
RHL	RIGHT HAND LEADING (AHEAD OF AXLE)			
LHL	LEFT HAND LEADING (AHEAD OF AXLE)			

## PART NUMBERING CONVENTION

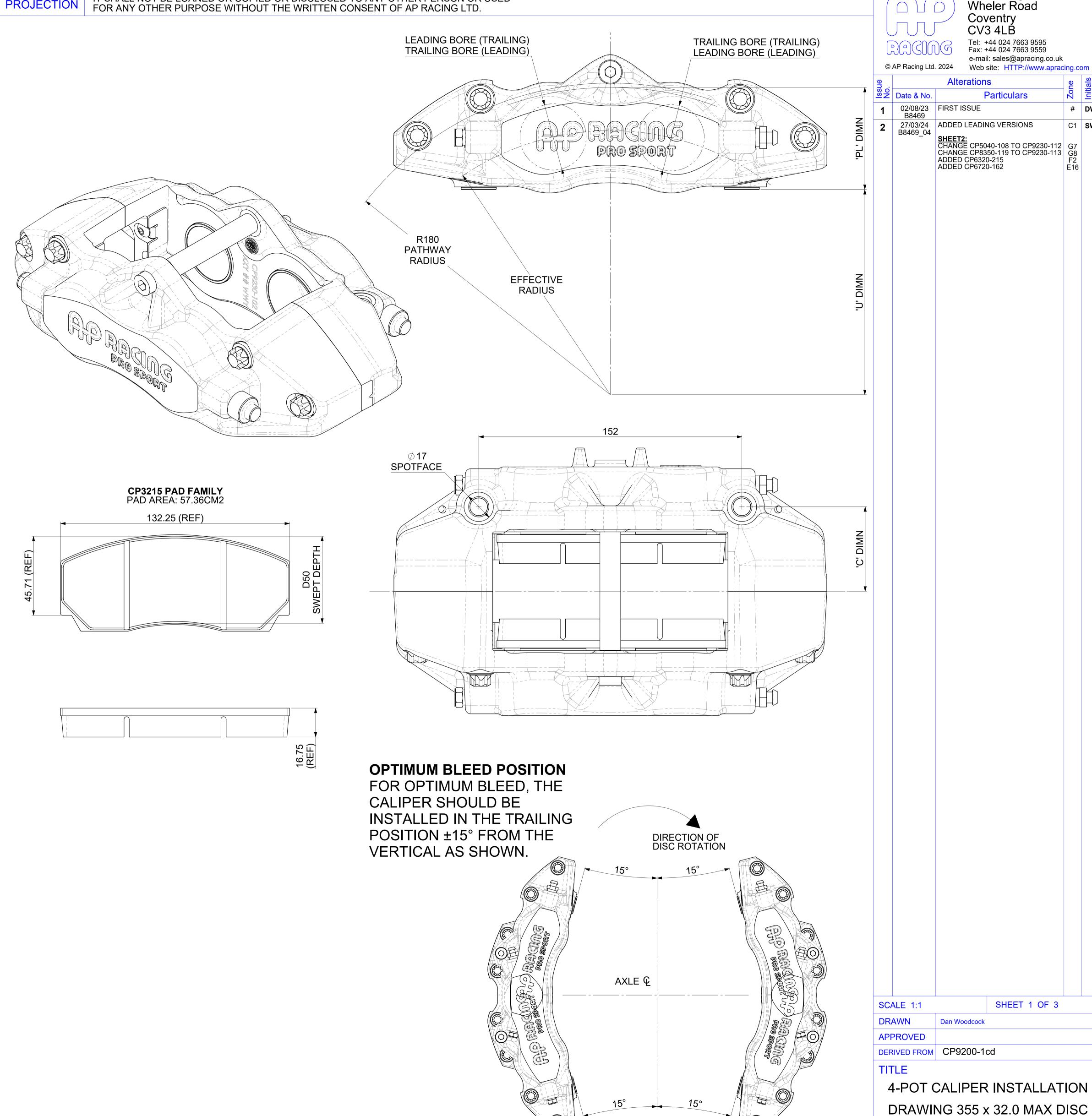
PART NUMBER	DESCRIPTION	
CP9230-2S4L	RHT - SIDE FEED - 4lb AKB SPRING - STAINLESS PISTONS	
CP9230-3S4L	LHT - SIDE FEED - 4lb AKB SPRING - STAINLESS PISTONS	
CP9230-4S4L	RHL - SIDE FEED - 4LB AKB SPRING - STAINLESS PISTONS	
CP9230-5S4L	LHL - SIDE FEED - 4LB AKB SPRING - STAINLESS PISTONS	

## **INSTALLATION INFORMATION**

THE CALIPER IS DESIGNED SO THAT THE DISC WILL BE MOUNTED CENTRALLY WITHIN A TOLERANCE OF ±0.50mm.

THE CALIPER IS TO BE MOUNTED IN THE TRAILING OR LEADING POSITION AS SHOWN.

THE DIAMETRICAL CLEARANCE BETWEEN THE DISC OUTSIDE DIAMETER AND THE PATHWAY SHOULD BE 2.5mm NOMINALLY.



N:\SolidWorks\Customer\CP9230-1cd.slddrw

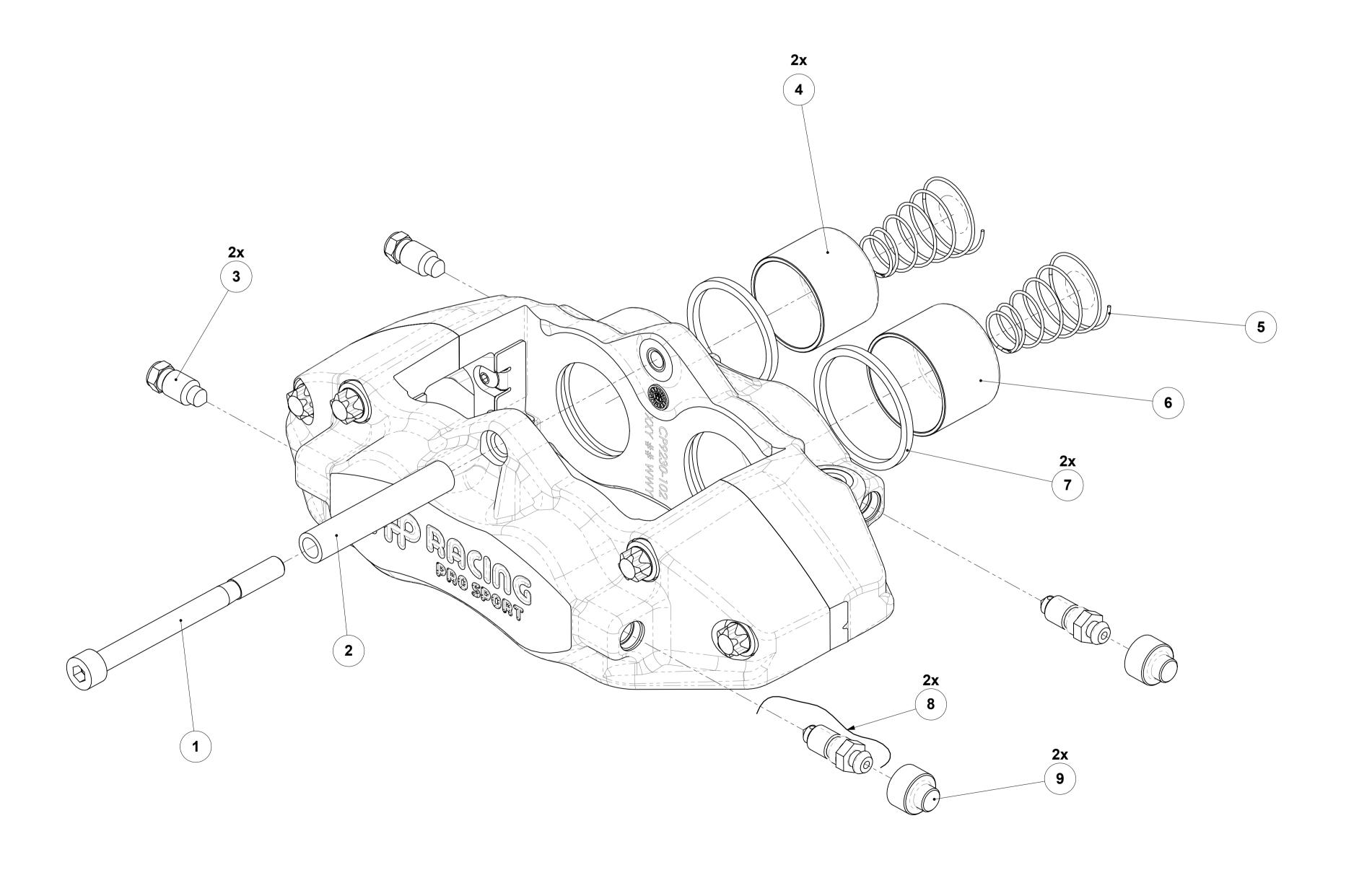
IF THIS DOCUMENT IS PRINTED IN HARDCOPY, IT IS FOR INFORMATION USE ONLY AND THEREFORE IS NOT SUBJECT TO UPDATING CONTROLS. ALWAYS REFER TO SOLIDWORKS VIEWER FOR LATEST ISSUE

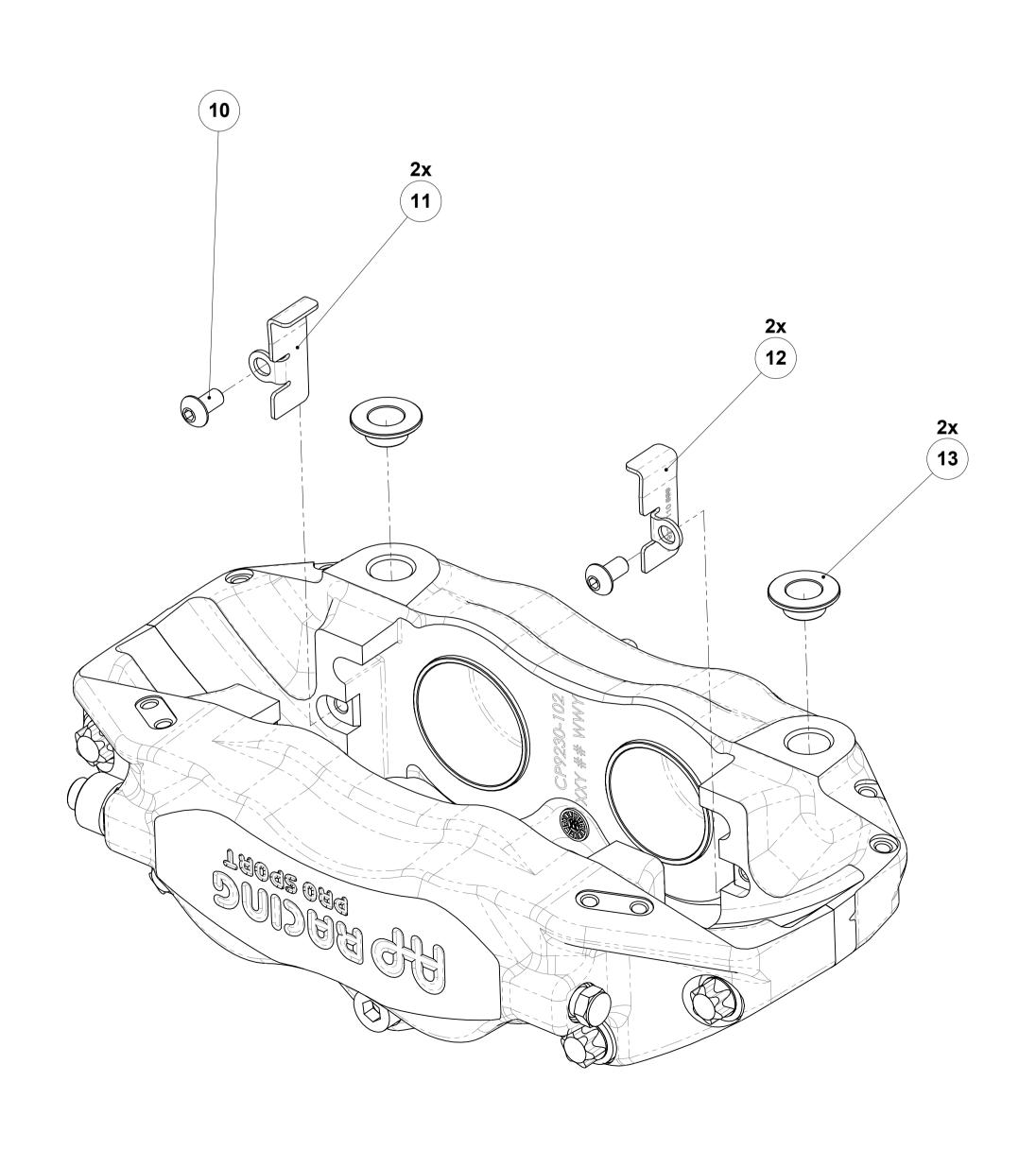
FIRST ANGLE PROJECTION

THIS DRAWING IS CONFIDENTIAL AND IS SUPPLIED ON THE EXPRESS CONDITION THAT IT SHALL NOT BE LOANED OR COPIED OR DISCLOSED TO ANY OTHER PERSON OR USED FOR ANY OTHER PURPOSE WITHOUT THE WRITTEN CONSENT OF AP RACING LTD.

## CP9230-2 / 3 / 4 / 5S4L SPARES

REF	PART NUMBER	DESCRIPTION	QTY PER ASSEMBLY	FITTING INSTRUCTIONS
1	CP3894-139ST	PAD RETAINER SCREW M8 x 1.25 x 95	1	TIGHTENING TORQUE: 19Nm
2	CP5200-110	PAD RETAINER TUBE	1	
3	CP6320-215	BLANKING PLUG	2	TIGHTENING TORQUE: 17Nm
4	CP9230-112	Ø38.10 (1.50") SST PISTON	2	
5	CP2667-105	4lb ANTI-KNOCKBACK SPRING	4	
6	CP9230-113	Ø41.30 (1.63") SST PISTON	2	
7	CP8518-JK	SEAL KIT (4 SEALS)	1	REFER TO PUBLICATION REF: P14.290 & P14.220
8	CP3880-1	BLEED SCREW KIT	2	TIGHTENING TORQUE: 17Nm
9	CP4970-133	RUBBER BLEEDSCREW CAP	2	
10	CP9440-116ST	ABUTMENT PLATE SCREW M5 x 0.8 x 10	4	APPLY A 1-2mm DROP OF LOCTITE 270 TO THE 2nd FROM LAST THREAD WHEN FITTING. TIGHTENING TORQUE: 3.7Nm
11	CP9230-110	RH ABUTMENT PLATE	2	APPLY A SMEAR OF 736 RTV SILICONE TO BACK OF WEAR PLATE AND APPLY PRESSURE TO ABUTMENT PLATE WHEN
12	CP9230-111	LH ABUTMENT PLATE	2	FITTING TO ENSURE MINIMUM FILM THICKNESS TO AVOID ANY GAPS. REMOVE EXCESS ONCE TIGHTENED DOWN.
13	CP6720-162	MOUNTING BOSS	2	USE LOCTITE 648 WITH ACTIVATOR 7471





SHEET 2 OF 3 SCALE 3:2 APPROVED DERIVED FROM CP9200-1cd TITLE

Last Saved: swahlstrom on 27 March 2024 15:58:30

AP Racing

Coventry

CV3 4LB

© AP Racing Ltd. 2024 Web site: HTTP://www.apracing.com

SEE SHEET 1 FOR ISSUE INFORMATION.

**Alterations** 

Date & No.

Wheler Road

Tel: +44 024 7663 9595 Fax: +44 024 7663 9559

**Particulars** 

e-mail: sales@apracing.co.uk

4-POT CALIPER INSTALLATION DRAWING 355 x 32.0 MAX DISC

DRG NO. CP9230-1cd

N:\SolidWorks\Customer\CP9230-1cd.slddrw Last Saved: swahlstrom on 27 March 2024 15:58:30

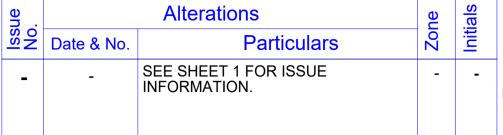
IF THIS DOCUMENT IS PRINTED IN HARDCOPY, IT IS FOR INFORMATION USE ONLY AND THEREFORE IS NOT SUBJECT TO UPDATING CONTROLS. ALWAYS REFER TO SOLIDWORKS VIEWER FOR LATEST ISSUE

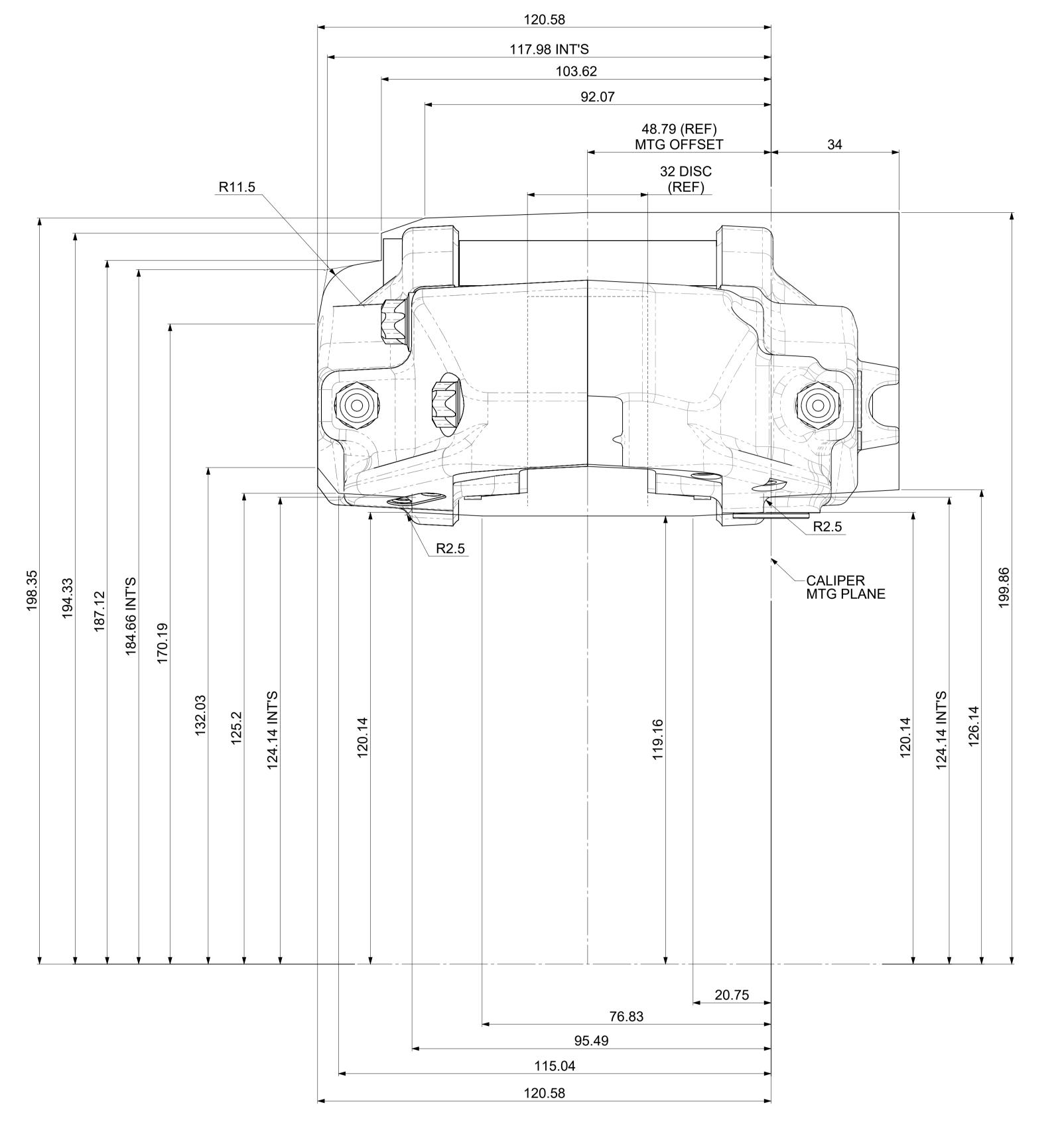
FIRST ANGLE PROJECTION

THIS DRAWING IS CONFIDENTIAL AND IS SUPPLIED ON THE EXPRESS CONDITION THAT IT SHALL NOT BE LOANED OR COPIED OR DISCLOSED TO ANY OTHER PERSON OR USED FOR ANY OTHER PURPOSE WITHOUT THE WRITTEN CONSENT OF AP RACING LTD.



Wheler Road Coventry CV3 4LB Tel: +44 024 7663 9595 Fax: +44 024 7663 9559 e-mail: sales@apracing.co.uk © AP Racing Ltd. 2024 Web site: HTTP://www.apracing.com





RADIAL PROFILE FOR Ø355 x 32 DISC

> SCALE 3:2 SHEET 3 OF 3 APPROVED DERIVED FROM CP9200-1cd TITLE 4-POT CALIPER INSTALLATION DRAWING 355 x 32.0 MAX DISC

DRG NO. | CP9230-1cd